
Panasonic



Key Telephone/Digital Single Line Telephone (DSLT) Quick Reference (Section 751) For Use with DBS 576 and DBS 576HD Version 5.1

NOTE: Some features may not be available depending on system programming.

PLACING OUTSIDE CALLS



542X01301E Printed in USA


Assign an account code before making a call

 $\overset{\sim}{}_{\sim} \overset{\otimes}{\rightarrow} \overset{\otimes}{}_{\sim} \overset{\otimes}{\rightarrow} \overset{\otimes}{\rightarrow} account code \Rightarrow \overset{\#}{\rightarrow} access line (9 or 81-84)$ $\Rightarrow phone number$

Assign an account code for a client during a call



HANDLING INCOMING CALLS



Silent Monitor

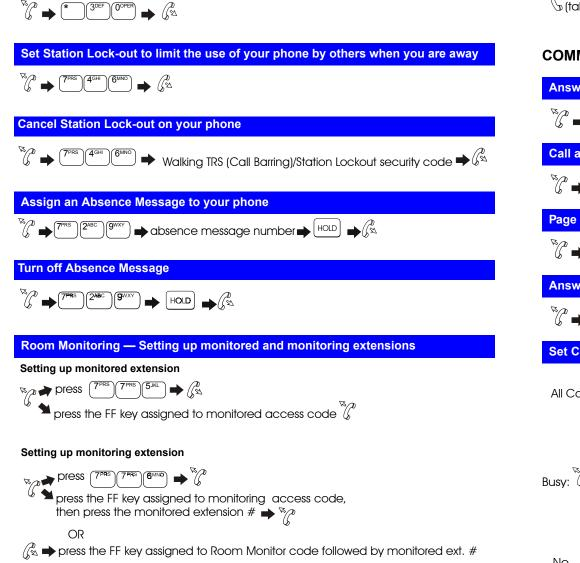
 $\mathbb{R}_{\mathcal{P}}$ press the FF key assigned as a Silent Monitor key, then press the monitored ext. #

press only the Silent Monitor key if the FF key has been assigned to monitor a specific ext. #

OR

 $\int_{\infty}^{p} \Rightarrow \text{ press ON/OFF} \Rightarrow (7^{\text{PRS}})(6^{\text{MNO}})(8^{\text{TVV}}) \Rightarrow \text{ press the ext. # you want to monitor}$

Turn background music on and off



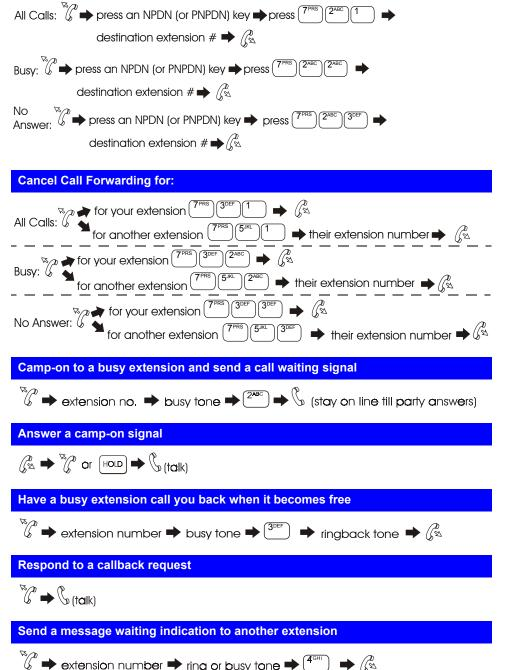
Transfer a call to a busy extension



COMMUNICATING WITHIN YOUR OFFICE

Answer a ringing phone
$\mathcal{C} \Rightarrow \mathcal{C} \text{ (talk)}$
Call another extension
$\sqrt[8]{c} \Rightarrow extension number \Rightarrow \sqrt[6]{c} (talk)$
Page another party or make an announcement
$\mathcal{C} \Rightarrow \mathcal{F}$ paging group number $\Rightarrow \mathcal{C}$ (talk) $\Rightarrow \mathcal{C}$
Answer a page using Meet-Me Answer
$\overset{\sim}{\mathcal{C}} \Rightarrow \overset{\#}{\longrightarrow} \overset{\#}{\longrightarrow} \overset{\oplus}{\mathcal{C}} (talk)$
Set Call Forwarding for:
All Calls: \mathcal{C} for your extension \mathcal{C}^{PRS} \mathcal{C}^{ABC} \mathcal{C} \Rightarrow destination extension number \mathbf{P} \mathcal{C}^{SL} for another extension \mathcal{C}^{PRS} \mathcal{C}^{ABH} \mathbf{C} \Rightarrow number of the extension of calls to forward \mathbf{P} destination extension number \mathbf{P} \mathcal{C}^{SL}
Busy: The for your extension $(7^{\text{PRS}})(2^{\text{ABC}})(2^{\text{ABC}}) \Rightarrow$ destination extension no. $\Rightarrow \mathcal{G}_{\mathbb{K}}^{\infty}$ for another extension $(7^{\text{PRS}})(4^{\text{GHI}})(2^{\text{ABC}}) \Rightarrow$ no. of the extension of calls to forward \Rightarrow destination extension no. $\Rightarrow \mathcal{G}_{\mathbb{K}}^{\infty}$
No for your extension $(7^{\text{PRS}})^{(2\text{ABC}}$ (3^{OEF}) $(4^{\text{ostination extension no.}} \Rightarrow \mathcal{C}^{(2\text{ABC})}$ No for another extension $(7^{\text{PRS}})^{(2\text{ABC})}$ (3^{OEF}) $(4^{\text{ostination extension of calls}}$

NOTE: If forwarding calls to an outside number, press the # key, and then enter a preassigned system speed dial number.



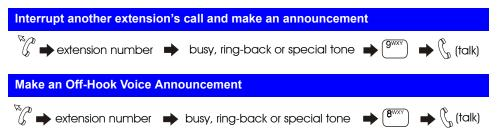
Set Call Forwarding for a PDN from an NPDN or PNPDN for:

Answer a message waiting indication

hear message waiting tone \Rightarrow (talk) press FF key assigned as a Message Callback key \Rightarrow (talk) **Cancel a message waiting indication sent by another extension**

cancel a message waiting indication sent by another extensio

Turn Do-Not-Disturb on or off



USING ADDITIONAL FEATURES

